Product	Description	Communication Protocols	Display Height	Page
Silver Series EM	Rugged, email ready, touch screen operator interface terminal	Ethernet, Modbus <sup>®</sup> RTU, Modbus <sup>®</sup> TCP	4.3, 7 or 10 in. (109, 178 or 254 mm) diagonal	335
EZ-ZONE® RUI and Gateway	Remote user interface and communications device	Standard Bus, Modbus <sup>®</sup> RTU, EtherNet/IP™, Modbus <sup>®</sup> TCP, DeviceNet™ and PROFIBUS DP	Upper: 0.40 in. (10 mm) Lower: 0.24 in. (6 mm)	341

**Note:** The specifications in the table above are best available values in each category. Not all combinations of these values are available in a single model number.





### Silver Series EM

The Silver Series EM is a rugged, touch-screen operator interface terminal (OIT). Available in three sizes (4.3, 7 and 10 inch diagonal display sizes), the OIT's feature serial and Ethernet communications with multiple controllers, email messaging, universal serial bus (USB host), data logging, flexible password security and multiple languages. The small bezel size and two-inch depth make mounting in tight spots easy.

The Silver Series EM programming software, EZwarePlus, is easy to use and features a large variety of built-in screen objects that makes it powerful. When creating screens, the user can call upon extensive graphics libraries, import custom graphics and add numeric displays, entry fields, analog meters, bar graphs and trend graphs with just a few mouse clicks. Screen objects are highly customizable, and the user can create libraries of their own objects for repeat use. The online simulator, Ethernet and USB support make testing and downloading fast. The EZwarePlus screen editor is part of the EZwarePlus software suite and is available as a FREE download on www.watlow.com.

The Silver Series EM OIT paired with Watlow® controllers is the perfect solution for your industrial process or machine control application.

### **Features and Benefits**

# Bright, color, high resolution, graphic, touch screen, thin film transistor (TFT) display

- Maximizes display space in the OIT footprint
- Allows application specific interface design
- Allows viewing from a distance and at an angle
- Highlights important process information with color and animation

### User selectable portrait or landscape operation

• Fits in tight spots

### Ethernet, serial and USB host ports

- Allows options for connecting to controllers
- Provides options for downloading projects
- Expands memory for additional recipe and data log storage
- Supports barcode readers, keyboard, mouse and printers
- Supports monitoring from a personal computer (PC) with free virtual network computing (VNC) client software



# Support for over 100 protocols, up to three simultaneously plus multiple protocols over Ethernet

- Connects to a wide range of industrial controllers and devices
- Integrates a variety of devices to simplify complex operation tasks

### Data logging, display and trending

- Helps operators monitor processes
- Reduces labor and increases accuracy by automating time-stamped data collection
- Stores captured data for future retrieval in multiple files
- Saves time by exporting data to Excel<sup>®</sup>-compatible comma separated value (.csv) files
- Improves process understanding by allowing live and historical data to be viewed on the OIT

## Alarm and event email notification, monitoring and recording

- Reduces downtime by helping troubleshoot equipment and processes
- Simplifies troubleshooting by recording time and date-stamped alarm and event history
- Organizes and prioritizes alarms and events in up to 255 categories and four priority levels

### Recipe management

 Reduces errors by automating process setting changes

### Offline and online simulation

- Speeds up development by making it faster and easier to test projects
- Allows faster creation of fine-tuned interfaces by speeding up iterations

### Time or trigger-based data exchange

 Simplifies integration by allowing the OIT to copy data from one controller or OIT to another

### Internal, piezoelectric buzzer

Provides audible alarms and key chirp

### Silver Series EM

### Features and Benefits (Continued)

### Two-vear warranty

• Provides product support and reliability

# Screen object password security with programmable hierarchy and multiple users

- Prevents errors and tampering by allowing only authorized users to access restricted items on the screen
- Allows flexible hierarchies by letting the developer assign each screen object to any of 12 groups and grant each user access to any combination of groups
- Provides password protection for upload, download and access to local setup
- Supports up to 127 users

### Screen object invisibility and/or interlock control

Prevents errors by guiding operators

# Powerful, easy-to-use EZwarePlus programming software

- Requires only a small investment in time to create a useful interface
- Provides the ability to learn additional features as needed
- Provides advanced interface features such as animation and pop-up windows

- Reduces development time by providing extensive graphical libraries and facilitating reuse with user-created libraries
- Simplifies development allowing import of common graphic formats: bitmaps, JPEGs and animated GIFs

# User-programmable macros with math functions and support for floating point


- Extends functionality
- Automates processes

# TrueType fonts with Unicode (international) characters and language switching feature

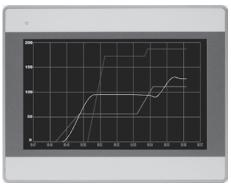
- Makes screens easy to read by allowing bold, italic, underlined, scrolling and blinking text to direct operator's eyes
- Prevents errors by communicating with users in their native languages
- Reduces development and support by allowing inclusion of up to 24 user-selectable languages in a project

### UL®, NEMA 4, CE, RoHS,

- Allows use in harsh industrial environments
- Assures prompt product acceptance



Integrate multiple devices to simplify operation of complex systems.



Log and graph process data for quality records and better process control.



Include the types of displays users understand such as gauges, sliders and bar graphs to make screens intuitive.

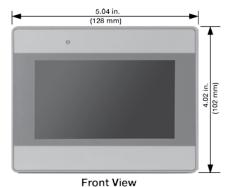



Create screens that guide work flow.

### **Silver Series EM**

### **Dimension and Connection Diagrams**

### Models TS00-0043-EM00/TS00-0043-EM0B





Rear View


Power connector


- Serial ports
- USB host port D Ethernet port

... 0

**Bottom View** 

### Model TS00-0070-EM00/TS00-0070-EM0B





**Rear View** 


- Switches and reset button
- Power connector
- Serial ports USB host port
- Ethernet port


**Front View** 



**Bottom View** 

## Model TS00-0100-EM00





- Switches and reset button
- B Switches and ro C Power connect D Serial ports E Ethernet port F USB host port Power connector

**Front View** 

**Rear View** 



**Bottom View** 

## **Silver Series EM**

	Model Number			
Feature	TS00-0043-EM00/TS00-0043-EM0B	TS00-0070-EM00/TS00-0070-EM0B	TS00-0100-EM00	
Processor Type	600MHz, 32-bit, RISC, fanless			
Memory	128MB Flash, 128MB DRAM			
Ethernet Port		10/100 Base-T (RJ45)		
Serial Ports	COM1: RS-232 or RS-485 (2-wire or 4-wire) COM3: RS-485 (2-wire)			
USB Host (Type A) Version 2.0	1 each			
Real Time Clock		Built-in		
Audible Alarm and Key Chirp	Piezoelectric buzzer			
Display Type		TFT LCD		
Resolution (Pixels)	480 x 272	800 x	480	
Colors	16 n	nillion	262 thousand	
LED Backlight Brightness	500 cd/m <sup>2</sup>	350 cd/m <sup>2</sup>	300 cd/m <sup>2</sup>	
Contrast Ratio	500:1			
Viewing Angle	Top: 50°, bottom, right, left: 70°	Top: 60°, bottom, right, left: 70°	Top: 45°, bottom, right, left: 65°	
Backlight Longevity	30,000 hours			
Touch-Screen Type	4-wire analog resistive			
Touch-Screen Resolution	Continuous			
Touch-Screen Light Transmission	Greater than 80%			
Touch-Screen Lifespan	1,000,000 activations min.			
Operating Temperature	32 to 122°F (0 to 50°C)			
Storage Temperature	-4 to 140°F (-20 to 60°C)			
Relative Humidity	10 to 90% @ 40°C (non-condensing)			
Operating Shock Resistance	10 to 25Hz (X, Y, Z direction 2G, 30 min.)			
Environmental Ratings	NEMA 4 (IP65) indoor only			
Agency	CE, cULus, RoHS	CE, cULus, RoHS Class 1, Division 2, CE, cULus, RoHS CE, cULus, RoH		
Enclosure	Plastic molded			
Mounting	Panel			
Dimensions Cutout (W x H)			10.20 x 7.91 in. (259 x 201 mm)	
Dimensions Overall (W x H x D)	5.04 x 4.02 x 1.26 in. (128 x 102 x 32 mm)	7.88 x 5.76 x 1.34 in. (200 x 146 x 34 mm)	10.67 x 8.38 x 1.57 in. (271 x 213 x 40 mm)	
Weight	0.55 lbs (0.25 kg) 1.31 lbs (0.6 kg) 2.9 lbs		2.9 lbs (1.3 kg)	
Input Power: Voltage	24VDC			
Input Power: Current	300mA max. 350mA max. 400mA max.			

## **EZwarePlus Software System Requirements**

# Compatible Operating Systems: Windows® 10, 8.1 and 7

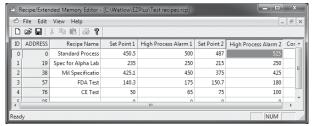
### Silver Series EM

### **EZwarePlus Software Suite**

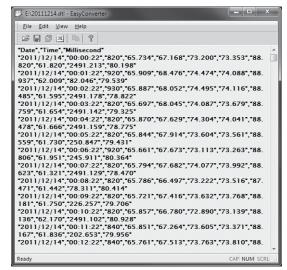
The EZwarePlus software suite includes EasyConverter, EZwarePlus screen editor. Utility Manager and Recipe Editor programs.



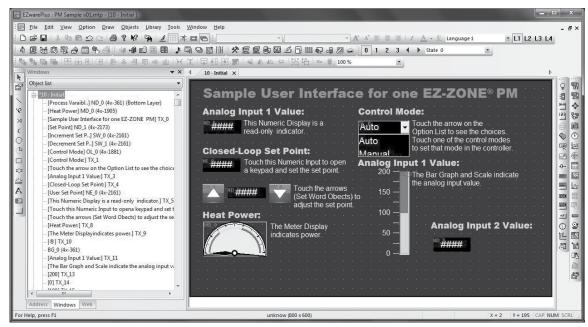
Utility Manager uploads and downloads projects to and from the Silver Series EM OIT, opens compiled projects in simulation and launches the other EZwarePlus programs.



The Recipe Editor configures memory files for use with Silver Series EM OITs and allows offline creation of recipes.

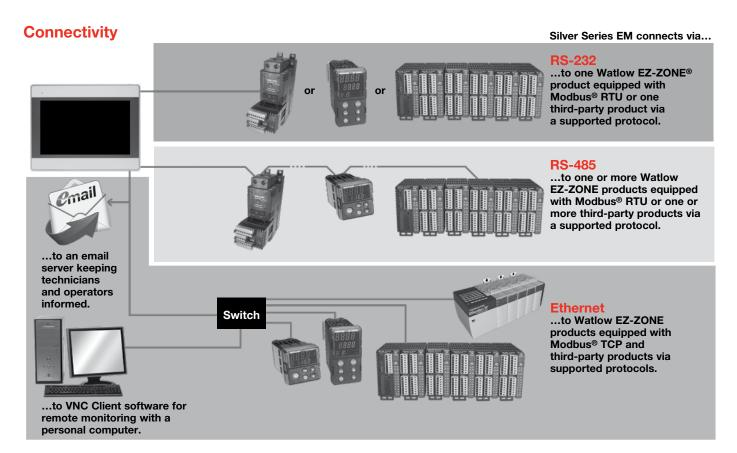


EasyConverter converts log files saved by the Silver Series EM OIT to file formats used by popular Windows® software such as Microsoft® Excel®.



EZwarePlus provides a graphical screen designing environment with point-and-click access to features and drag-and-drop ease.

### **Silver Series EM**



### **Ordering Information**

Part Number	Description
TS00-0043-EM00	4.3 in. (480 x 272) color TFT LCD touch screen; two-tone, light gray bezel; USB host; two serial ports and Ethernet
TS00-0043-EM0B	4.3 in. (480 x 272) color TFT LCD touch screen; two-tone, dark gray bezel; USB host; two serial ports and Ethernet
TS00-0070-EM00	7 in. (800 x 480) color TFT LCD touch screen; two-tone, light gray bezel; USB host; two serial ports and Ethernet
TS00-0070-EM0B	7 in. (800 x 480) color TFT LCD touch screen; two-tone, dark gray bezel; USB host; two serial ports and Ethernet
TS00-0100-EM00	10 in. (800 x 480) color TFT LCD touch screen; two-tone, light gray bezel; USB host; two serial ports and Ethernet

### **Accessories**

Part Number	Description		
0601-0001-0000	Controller support tools DVD-ROM with programming software and product manuals		
0830-0750-0000	Power supply, Input: 85-264VAC, Output: 24VDC, 1.7A, 40W (not Class 2)		
0847-0299-0000	Class 2 power supply, Input: 90-264VAC, Output: 24VDC, 1.3A, 31W		
0219-0388-0000	TS00-0043-EM00 and TS00-0043-EM0B communication cable, 5-foot, COM1 (RS-485, 2-wire) to bare wires for Watlow EZ-ZONE® controller screw terminals		
0219-0374-0000	TS00-0070-EM00, TS00-0070-EM0B or TS00-0100-EM00 communication cable, 5-foot, COM1 (RS-485, 2-wire) to bare wires for Watlow EZ-ZONE controller screw terminals		
0830-0782-0000	Package of 5 ea. protective screen covers for the TS00-0043-EM00 and TS00-0043-EM0B		
0830-0753-0000	Package of 5 ea. protective screen covers for the TS00-0070-EM00 and TS00-0070-EM0B		
0830-0754-0000	Package of 3 ea. protective screen covers for the TS00-0100-EM00		

340 WATLOW

## **EZ-ZONE® RUI and Gateway**

The EZ-ZONE® Remote User Interface (RUI and communications gateway) can be utilized as a communication gateway device to save cost, space and wiring when digital communications is being used with two or more EZ-ZONE controllers. The EZ-ZONE RUI can also serve as a display for showing all parameter values for up to 16 EZ-ZONE controllers, again saving cost, space and wiring expenses.

# Indicator Features and Benefits—Remote User Interface (RUI)

# Single user interface device or location to access multiple controllers

- Easy accessibility to all controllers and all parameters from a central location by using one RUI display
- Reduces component material costs by using a single RUI to display multiple control zones
- Eliminates cost and complexity from bringing all controller related input and output wiring to the front panel

### Flexible use of a display interface

- Can be used when needed during normal machine production, for OEM prototype design purposes or for remote troubleshooting scenarios
- Ability to use more than one RUI indicator to display additional data including temperature and current (ammeter) to improve user system interface

# **Communications Gateway Features and Benefits**

# A single RUI and gateway provides field bus access for up to 16 EZ-ZONE controllers

 Lowers solution cost when field bus communications is required for multiple loops

# Expand communication protocols to all EZ-ZONE controllers

 Ability to utilize multiple communication protocols for different user preferences. Flex between different communication protocols while still maintaining a reduced level of inventory

### Delivers multiple communication protocol options

- Ability to connect EZ-ZONE controllers to communication networks utilizing
  - Modbus<sup>®</sup> RTU
  - DeviceNet™
  - Ethernet/IP™
  - Modbus<sup>®</sup> TCP
  - PROFIBUS DP





### **Additional Features**

### **EZ-ZONE P3T armor sealing system**

- Complies with NEMA 4X, IP65 RUI.
- Offers water and dust resistance, can be cleaned and washed down

### **EZ-KEY (RUI)**

 Programmable EZ-Key is a functional key programmable by the user to perform simple one-touch operation of repetitive user activities

### Compact package

- Reduces required panel size for ½6 DIN
- Utilizes less depth behind panel allowing for mounting in tight spaces

### Touch-safe package

· Complies with IP2X which increases safety for user

# Agency approvals: UL® Listed, CSA, CE, RoHS, W.E.E.E., SEMI F47-0200, Class 1, Div. 2 rating on selected models

Meets applications requiring agency approvals

### Three-year warranty

Provides product support and protection

**WATLOW** 

## **EZ-ZONE RUI and Gateway**

### **Specifications**

### Line Voltage/Power

- Universal high voltage 100 to 240VAC, +10%/-15%; (85-264VAC), 50/60Hz, ±5%
- Low voltage 20 to 28VAC or 25 to 40VDC, 50/60Hz, ±5% for RUI only in short case version
- Low voltage 20 to 28VAC or 12 to 40VDC, 50/60Hz, ±5% for RUI and Gateway in long case version
- Data retention upon failure via nonvolatile memory

### **Environment**

- 0 to 149°F (-18 to 70°C) operating temperature
- -40 to 185°F (-40 to 85°C) storage temperature
- 0 to 90% RH, non-condensing

### Wiring Termination—Touch-Safe Terminals

• Terminals touch safe, removable, 12 to 22 AWG

#### **DIN Sizes**

• 1/16 DIN

### **Display Update Rate**

1HZ

### Operator Interface

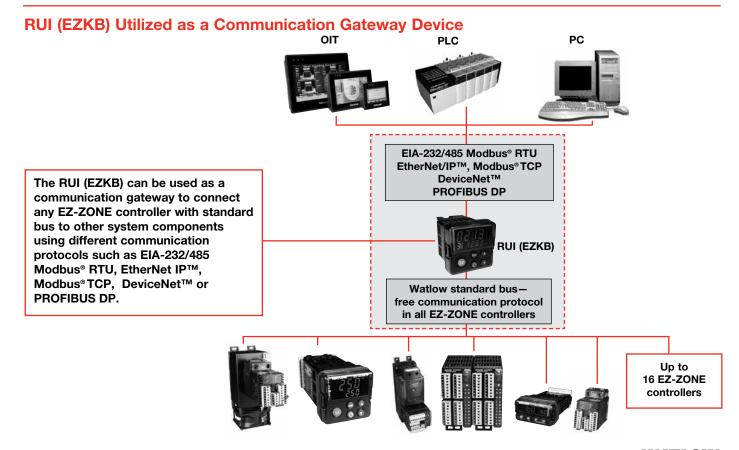
- Dual 4 digit, 7 segment LED displays
- Forward, backward, up and down keys plus a customer-programmable function key - EZ key

### **Communication Options**

- Standard bus ships with all EZ-ZONE products
- EIA-235/485, Modbus® RTU
- EtherNet/IP™, Modbus® TCP, 10 BASE-T/ 100 BASE-TX
- DeviceNet™
- PROFIBUS DP

### **Agency Approvals**

- cULus<sup>®</sup> UL<sup>®</sup>/EN/CSA C22.2 No. 61010-1 listed, File E185611 for long case models
- cULus<sup>®</sup> UL<sup>®</sup>508/EN/CSA C22.2 No. 61010-1 listed,
   File E102269 for short case models
- CSA C22.2 No. 14 (short case) No. 24 (long case), File 158031
- UL® 50 4X indoor locations, NEMA 4X, IP65 front seal
- cULus<sup>®</sup> ANSI/ISA 12.12.01-2007, CSA-C22.2
   No. 213-1987, Class 1, Div. 2, Groups A, B, C and D, temperature code T4A, File E184390 (optional)
- CE, RoHS by design, W.E.E.E.
- SEMI F47-0200 when powered at 24V or greater

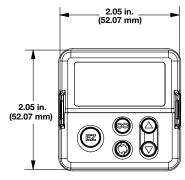


342 WATLOW

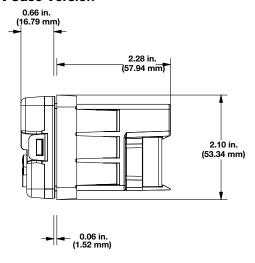
## **EZ-ZONE RUI and Gateway**

# Remote User Interface (RUI) — Dimensional Drawings

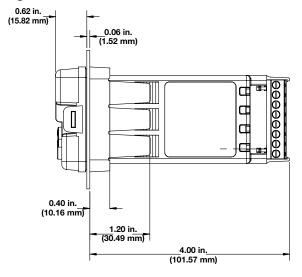
### **Front View**



### **Short Case Version**



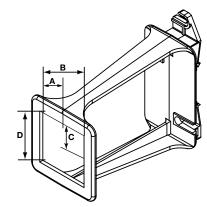
### **Long Case Version**



## Accessory - DIN-Rail Mounting Bracket

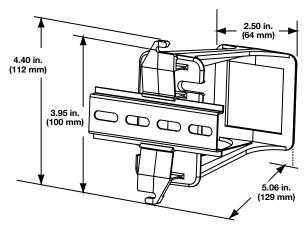
Part Number: 0822-0586-P002

### **Front View**



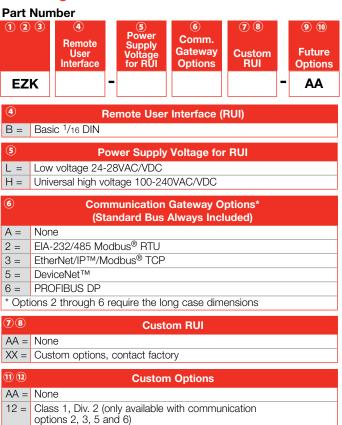
Dim. A	Dim. B	Dim. C	Dim. D
0.886 in.	1.772 in.	0.886 in.	1.772 in.
(23 mm)	(45 mm)	(23 mm)	(45 mm)

### **Rear View**



## **EZ-ZONE RUI and Gateway**

### **Ordering Information**



344 WATLOW

Custom

**Options**