

Series 16 – Open Circuit Board Controls

Compact Size

▶ LED Monitoring

Low-Voltage Sensor

- Solid State Reliability
- Spade Terminals
- Time Delays Available
- U.L. "Motor Control"
- Optional Dirty Electrode Detection*
- AC Current Minimizes Electrolysis

Series 16 – General Purpose Control

New Microprocessor Design

Engineered for general purpose single-level or differential applications, these economy priced controls have spade terminals for easy wiring and provide sensitivities up to 1 million ohm/cm.

Series 16D - DPDT Load Contacts

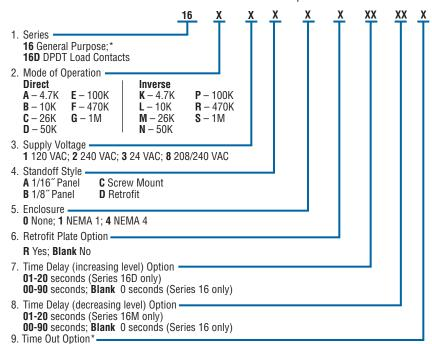
Same features and specifications as Series 16, but these controls also have DPDT load contacts to eliminate the need for slave relays.

Specifications

Sp com carrons	
Contact Design	
Series 16	1 N.O. & 1 N.C. (1 form C)*
Series 16D	2 N.O. & 2 N.C. (2 form C)
Contact Rating (120, 240 \	VAC)
Series 16	10 amp Resistive 1/3 hp*
Series 16D	5 amp Resistive 1/10 hp
Mode of Operation	Direct/Inverse, factory set
Sensitivity	0-1M ohm, factory set
Primary Voltage	120 VAC, 240 VAC, 24 VAC, 208 VAC (+10%/-15%) 50/60 Hz
	208/240: 187 V min. to 255 V max. VAC 50/60 Hz
Secondary Voltage	12 VAC, 1.5 mA
Temperature	-40°F to +150°F (-40°C to +65°C)
Approvals	U.L. 508 File # E44426
Terminal Style	Spade connection
Options	Time Delays, Retrofit Plate, Time Out.
	See page E-11 for descriptions.

How to Order

Use the **Bold** characters from the chart below to construct a product code.

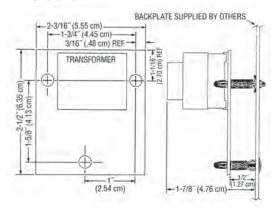




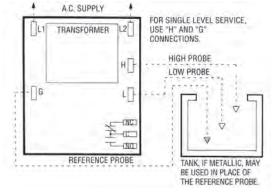
Applications

- Single-Level Service
- Point Level
- · Valve Control
- Low-Water Cutoff
- Differential Service
- Alarms
- Pump Control

Dimensions



Wiring



Note: Series 16D similar to Series 16, but with DPDT load contacts.

See page E-11, Chart A

^{*} New Series 16 Microprocessor Design only.